



Use less water, Save on electricity

WHY OWN A HEATED TOWEL RAIL

After experiencing the pure pleasure of having a dry towel every morning,

with that comforting touch of warmth, you will never want to give it up.

Typically, used bath towels should be washed after every use to reduce

bacterial build-up, which increases both water and electricity consumption. The smart alternative is to use a Bathroom Butler heated towel rail to dry your bath towels after every use, which means saving

water and electricity with less washing.

Look After Yourself

A design feature that uses less wall space

Creating a central feature in your bathroom with the simple beauty of a

heated towel rail won't take as much space as you may have thought.

air dry, a towel on a heated towel rail should be folded twice to save

While towels on non-heated rails should be completely unfolded to try

Hygienically Dry

space, trap heat and hygienically dry.

properly, causing a damp musty smell. Drying your towel on a Bathroom Butler heated towel rail reduces the bacterial load by up to 90%, making that after shower stretch for your hygienically dry towel a simple pleasure. **Energy Efficient**

Bathroom Butler heated towel rails use Dry Element Technology or DET

within 10min. With the wattage of the average size heated rail being the

which ensures quicker heat up times, reaching optimum temperature

same as a single light bulb, they don't cost much to run either.

Germs and bacteria build up on your bath towels when they don't dry

COMPLETE CONTROL AT YOUR FINGERTIPS



DOWNSIDE UP DUAL Entry - installation is so much easier and more straightforward with both left and right electrical connections; and you can now even choose to install your Bathroom Butler heated towel rail upside down to better suit your space or electric point.

The Total Digital Control (TDC) Timer is a state-of-the-art digital

control that can be programmed to run automatically in different

Features: 4 On/Off programs in a 24hr period • Temperature

Adjustment • 4 Modes of operation • Screen Auto-Lock • One

real difference it makes on your power consumption.

button push - QUICK RUN • 24hr Clock

modes of operation for up to 75% savings on running costs. See the

LEFT. RIGHT.

UPSIDE-DOWN.

SEE THE SAVINGS THE ULTIMATE

ADDITION

ADVANCED

TECHNOLOGY

Dry Element Technology, also

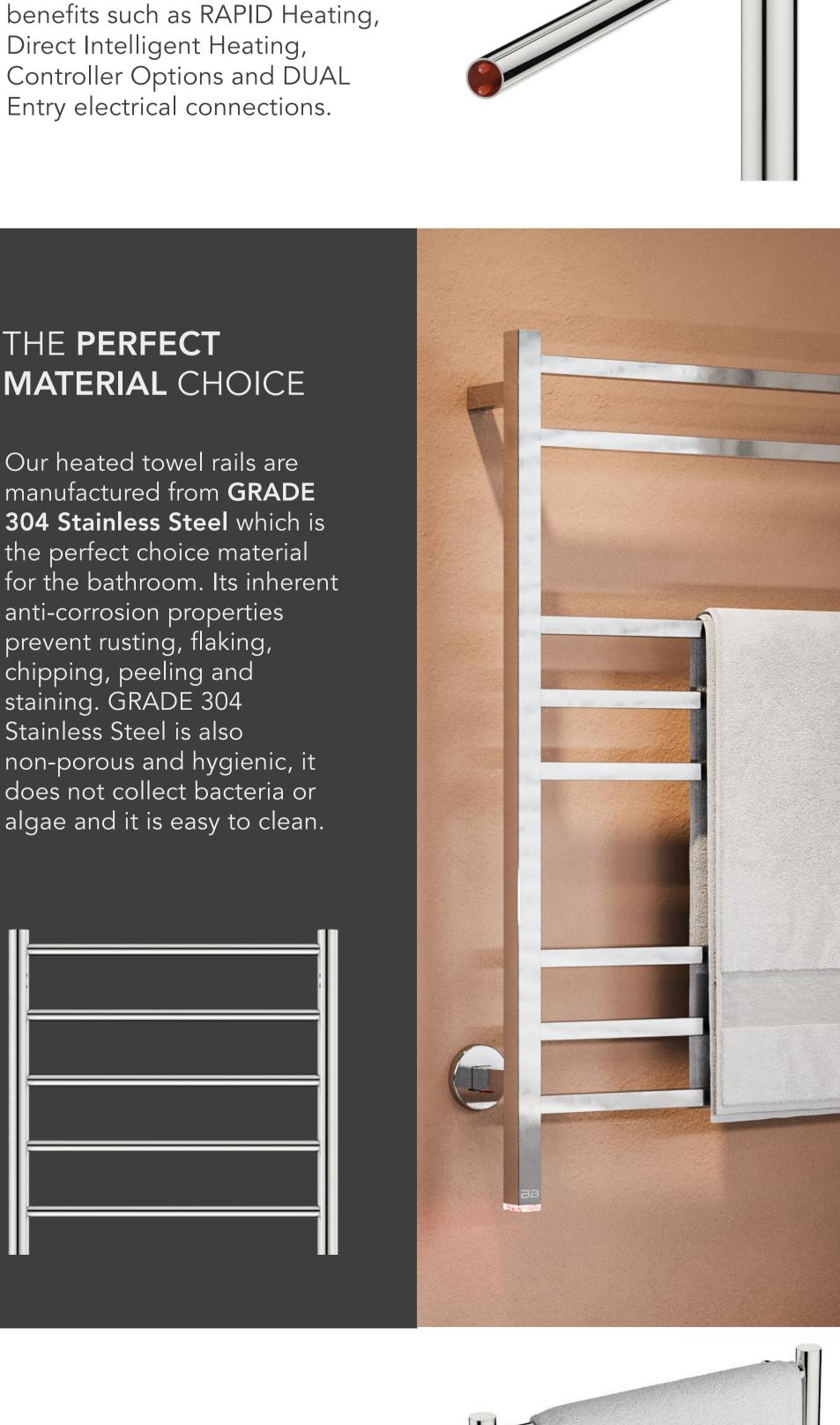
and provides un-paralleled

known as **DET** is the pioneering

technology for heated towel rails.

It works effectively in drying towels

KEEPING TOWELS **DRY AND FRESH** Be kind to yourself, put an end to the unpleasant agony of having to reuse a damp towel. Bathroom Butler heated towel



韶 rails ensure consistently dry and fresh towels all year round even in humid, wet and cool climates.

SWITCH UP YOUR BATHROOM Colour, shine and durability in every product made, selected models are now available in different finishes. We use innovative techniques to bring you colour choice from polished stainless steel,



韶



BCGD denotes Brushed CHAMPAGNE GOLD • brushed stainless steel to brushed champagne gold and matt black. **MBLK** denotes The finish is timeless. Matt BLACK •



Discover beauty in every detail

BATHROOM

BUTLER





BATHROOM

BUTLER





controller options: PTS or TDC **style:** straight (553 x 755 x 107)

capacity: 2 bath sheets 70 Watts finish





130 Watts finish

BATHROOM

BUTLER

capacity: 3 bath sheets + 1 bath towel

controller options: PTS or TDC

style: straight (673 x 955 x 107)







Cubic 6 bar 650mm

capacity: 3 bath sheets

This collection is available in a polished POLS finish, for colour options available in this collection refer to the colour discs below each item. Bathroom Butler reserves the right to alter and/or remove designs from time to time without prior notice.

90 Watts

finish


controller options: PTS or TDC

style: straight (673 x 755 x 107)





DET



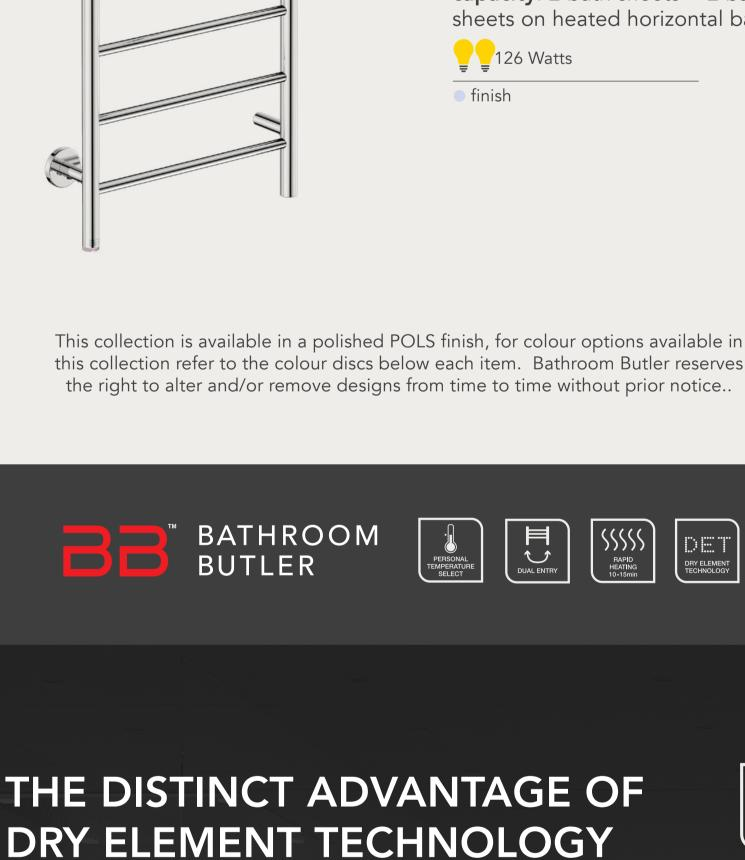
expressions, this model adds a natural focal point to your bathroom.

EDGE

COLLECTION

We added a small twist, for a revolutionary impact.

Inspired by bold, brave and fearless creative



AND RAPID HEATING

Dry Element Technology

Turn on the Heat

Temperature

Edge 10 bar 500mm

126 Watts

finish

controller options: PTS or TDC **style**: straight (523 x 893 x 344) capacity: 2 bath sheets + 2 bath

sheets on heated horizontal bars

(Fluid Filled)

Turn it on or turn it off. It only takes 10 - 15 minutes for our

heated towel rails to reach optimum working temperature.

This is a feature called Rapid Heating and it makes it more

efficient to turn on and off. Reducing running costs by 60%.

Wet Element Technology



rather **conserve energy** by programming the heated

the temperature you desire for all year-round use.

towel rail to switch on only when needed. Also adjust to

Made from GRADE 304 Stainless Steel and hand polished

to a mirror finish, our heated towel rails will neither rust nor

flake thanks to the inherent corrosion resistance properties

of this smart material.



DUAL ENTRY

All our Stainless Steel heated towel rails are covered by a 15 Year Limited Guarantee against all material

and manufacturing defects. Our replaceable heating

elements are covered by our five year limited

guarantee and both controllers are guaranteed

equipped with both LEFT - hand and RIGHT- hand

electrical connections, conveniently located on the

bottom mounting points.

for one year.

f o p







BATHROOM BUTLER